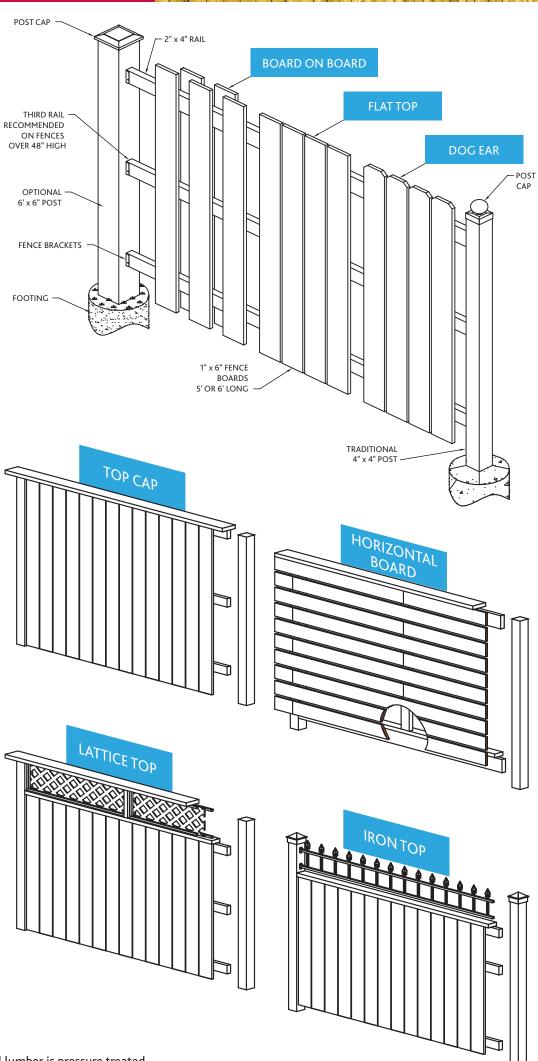


WOOD FENCE Guide



All lumber is pressure treated.

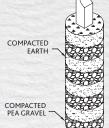
Rail cap width should match post width.

Pressure treated lumber requires pressure treated lumber compatible fasteners and brackets.

°CO-OP and design trademark are registered trademarks of TMC Distributing Ltd., Saskatoon S7K 3M9.

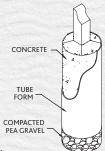
FOOTING OPTIONS

Posts holes should be dug at least 36 inches deep or half the fence height, whichever is greater, plus six inches for base gravel.



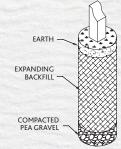
Earth/Gravel

Alternate layers of compacted pea, gravel and compacted earth to backfill around the post.



Concrete

Pea or crushed gravel base with concrete footing. Surface of concrete sloped away from post.



Expanding Backfill

Compacted pea or crushed gravel base with expanding backfill. The surface of the cured backfill may be covered with earth.



threads directly into the ground. The fence post is bolted into the saddle.



Ground Stake

The spike is pounded directly into the ground. The fence post is bolted into the socket.



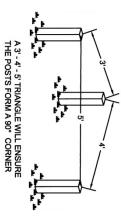
FENCE PLANNING GUIDE

SKETCH YOUR FENCE

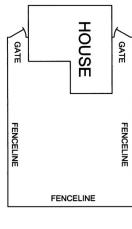
 $\square = 1' \times 1'$

MATERIALS LIST

- 1 Check before you dig and request a line locate from your local utility service providers.
- 2 Ensure the fence location is in compliance with all ordinances.
- 3 Stake out the planned location of the fence in your yard.



- 4 Determine the post and gate locations. Post spacing should not exceed 8'. Gate openings should be at least 36" wide.
- 5 Measure the fence and make a dimensionally accurate sketch on the grid. Be sure to show post and gate locations.



- 6 Fill in the materials list on the right. CO-OP® Home Centre staff can assist with this.
- Consider the tools involved. The following may be required:
- Gloves Safety glasses
- Tape measure
- Sledgehamme

String

Stakes

- Posthole auge Line level
- Level

Fence Style:

	막		er				V1	
•	•	•	•	•	•	•	•	
Wrenches	Square	Bits	Drill/driver	Jig saw	Circular saw	Wheelbarrow	Shovel	7
Phone:	Customer:							

FOOTINGS OSTS NCE BRACKETS QTY COST

		т 1		-	
		FASTENERS (NAILS, SCREWS, BOLTS)		FENCE BOARDS	
		:WS, I			
		вост			
		S)			

ASTEINERS (INAILS, SCREWS, BOLIS)	۷۷۵, ۱	טרוט)
4CCESSORIES		
GATE KIT		
PULL & LATCH		
POST CAPS		
LATTICE		
GATE INSERTS		
TOPPER		
WOOD PRESERVATIVE		
STAIN		